FY 2019 Tokyo Metro Government Comprehensive

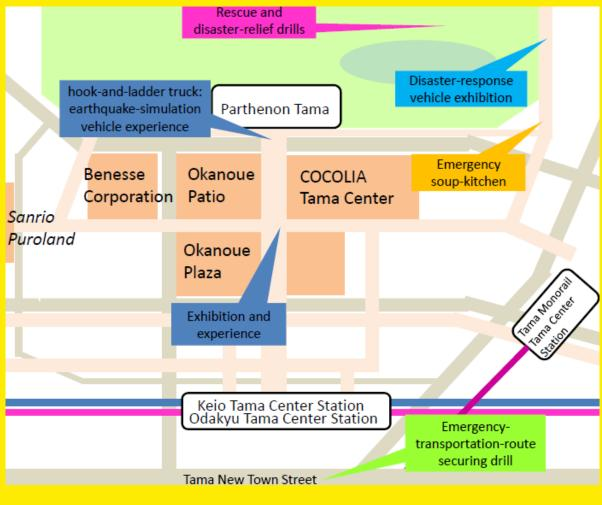
Disaster Prevention Drill

Conducted with Tama City

September 1/2019 (Sun.) 9:00 - 13:00 Free to attend, No reservations required.




Participate in experience-based drills



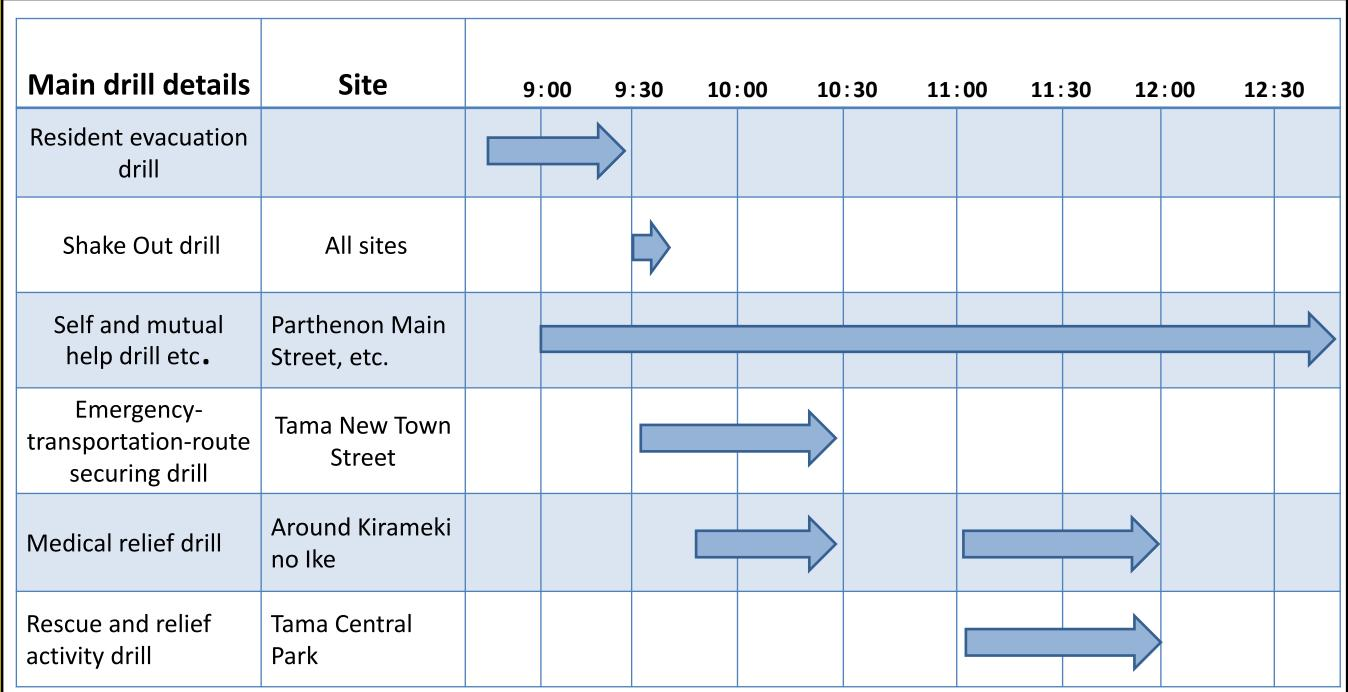








9/1 (Sun.) Drill Details and Schedule



* There will also be an evacuation-site running drill, emergency-supply

* Drill times might be changed depending on the weather.



Let's use "Yellow garbage bags" for safety confirmation drill!

We'll use yellow garbage bags (Tamaspecified garbage bags for burnable garbage and dirty plastic) as a symbol to indicate safety!

During the cleaning and other local events, you can present your yellow garbage bag and participate to help us conduct a safety confirmation drill at the same time!

The bands of the Japan Self-**Defense Forces, Metropolitan Police Department, and Tokyo** Fire Department will also participate in a disaster prevention parade!







You can also participate in Shake Out drill! Easily!! Let's try out the three safety actions with your family, at your workplace, or elsewhere!

Date and time

September 1, 2019 (Sun.) 9:30

* If implementation at the above date and time is difficult, feel free to conduct the drill at any time from September 1 to 8.

Location

Details

Conduct the drill at each home, workplace, etc. This drill will also be conducted at a site near Tama-Center Station. * To ensure safety, please do not conduct this drill while moving by car, on foot.

At 9:30, protect yourself from the shaking of the earthquake by taking the safety actions. (Drop, cover your head,

For details, see the Tama website (http://www.city.tama.lg.jp/). You can also register for participation from this website.

Feel free to participate in the drill by using our earthquake-disaster-prevention-drill app

and hold on.)

If you have a smartphone, you can use our earthquakedisaster-prevention-drill app to conduct the drill. If you download the app and then set the drill date and time, the Earthquake Early Warning buzzer will sound at that date and time.

Step 1: Download the earthquake-disaster-prevention-drill app. (Search for "earthquake disaster prevention drill" on Google Play or the App Store, or scan the QR code under (1).)

Step 2: After downloading the app, launch it, and then follow the on-screen instructions to perform drill registration. To perform drill registration, scan the drill-registration QR code below (2).



Drill name: Shake Out drill
Drill date: 9:30 on Septem Drill date: 9:30 on September 1, 2019

* To conduct the drill at a different date and time, register the date and time. **Drill ID:** 190019









Drill-registration QR code, etc.